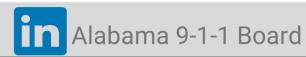
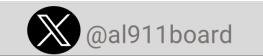


March 19, 2025 Board Meeting Montgomery, Alabama







Board Meeting Agenda

Introduction

- Call to Order
- ❖ Roll Call
- ❖ Agenda Approval (Tab 1)
- Public Hearing Transcript& Minutes Approval (Tab2)
- Guest Introductions

Programmatic Reports

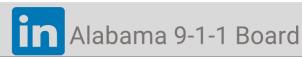
- ❖ Finance (Tab 3)
- ❖ Education & Outreach (Tab 4)
- **❖** Technology (Tab 5)
- ❖ Governance (Tab 6)


Closing

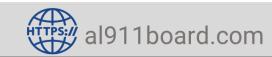
- ❖ Old Business (Tab 7)
- ❖ New Business (Tab 8)
- **❖** Public Comments
- Next Meeting
- **❖** Adjournment







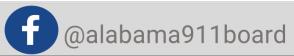


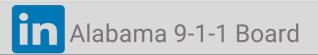


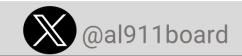
Finance

TAB 3









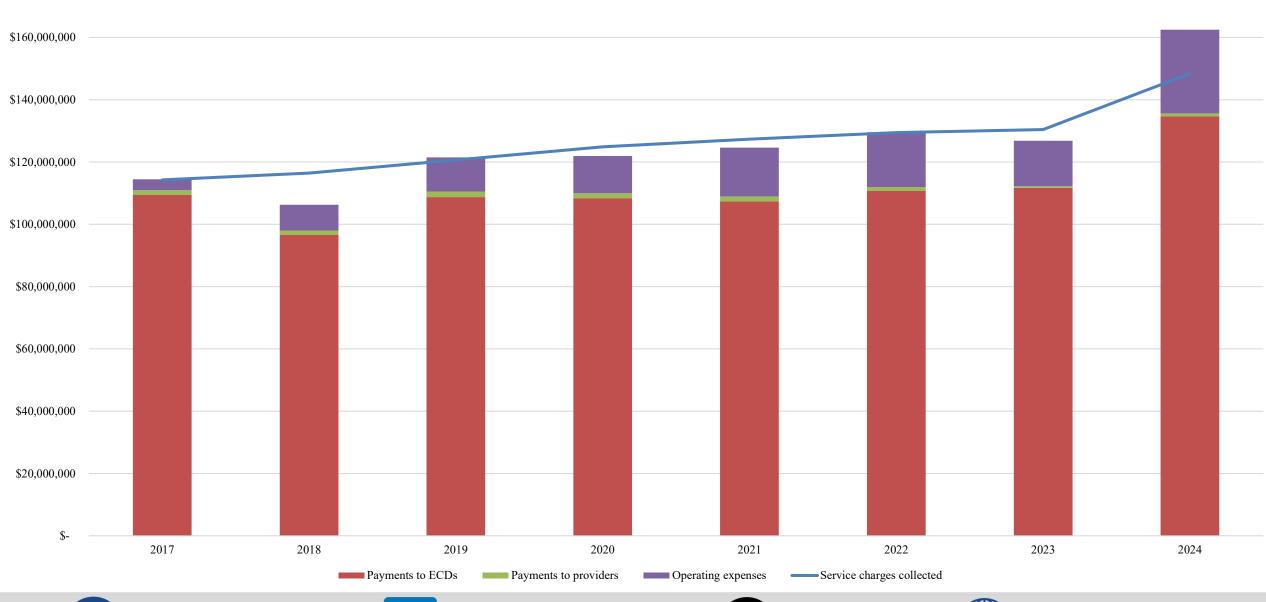


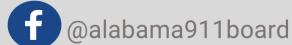
Finance

- **❖** Independent Audit
- **❖** Financial Statements
- ***** Revenue Overview
- **Previous Grant Cycle Updates**
- ***** Legacy Cost Reimbursements
- **Cost Recovery**



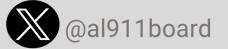
Independent Audit Trends





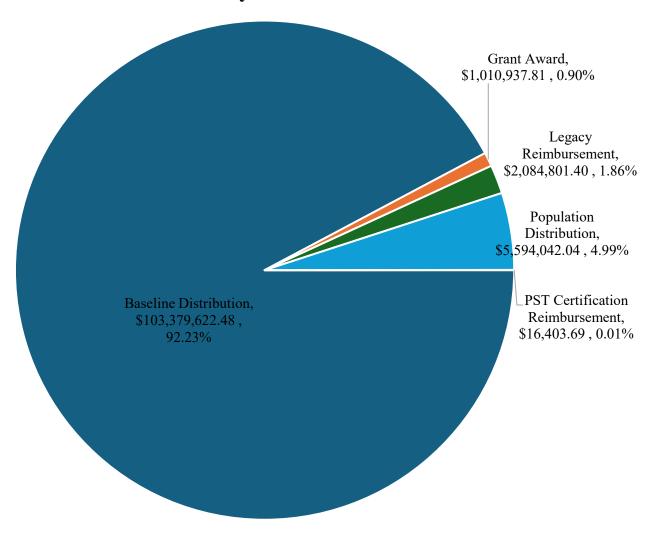
\$180,000,000



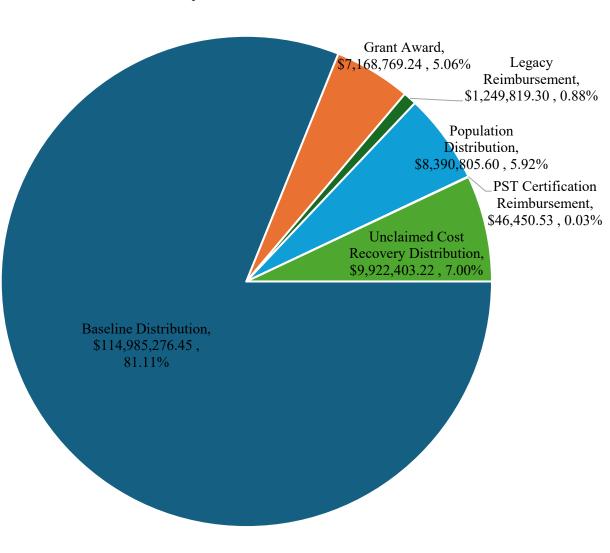




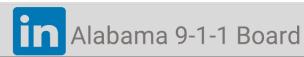
FY23 Payments to ECDs

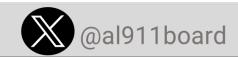


FY24 Payments to ECDs





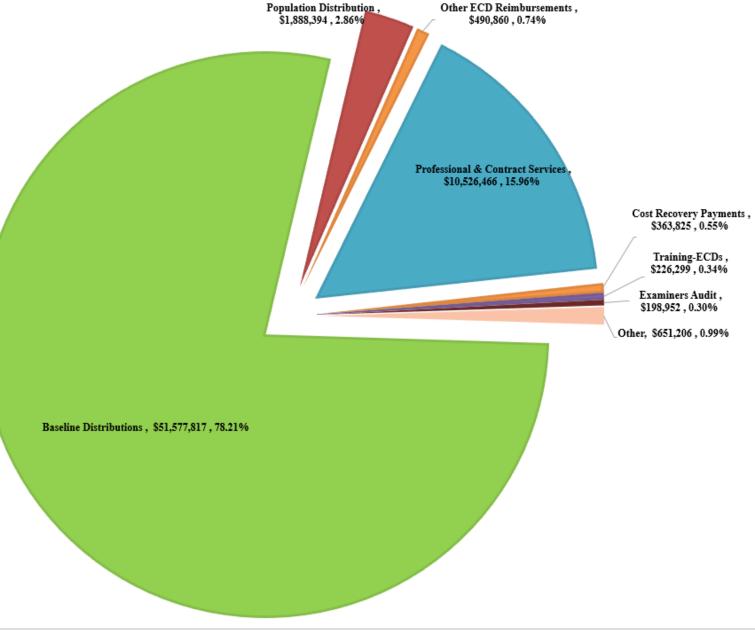




Statement of Revenue and Expenses - Modified Cash Basis Total Funds

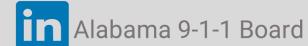
For five months ending February 28, 2025

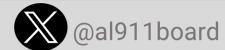
For five months	ending Februa	ry 28, 2025				
	I	Feb-25		Fiscal Year to Date		
Revenues						
Carrier Receipts	\$	13,128,276	\$	65,010,701		
Interest Income	\$	28,774	\$	171,480		
Other Income	\$	183	\$	17,180		
User Conference Income	\$	1,250	\$	89,776		
Total Revenues	\$	13,158,483	\$	65,289,137		
Expenses						
Baseline Distributions	\$	10,315,563	\$	51,577,817		
Population Distribution	\$	411,464	\$	1,888,394		
Other ECD Reimbursements	\$	35,995	\$	490,860		
Grants to ECDs	\$	(27,266)	\$	(27,266)		
Professional & Contract Services	\$	1,577,916	\$	10,526,466		
Cost Recovery Payments	\$	8,780	\$	363,825		
Training-ECDs	\$	87,000	\$	226,299		
Examiners Audit	\$	99,112	\$	198,952		
Salaries and Related Taxes and Benefit	\$	73,839	\$	413,282		
Travel and Training	\$	16,121	\$	86,304		
Rent and Utilities	\$	15,571	\$	77,854		
Depreciation	\$	4,828	\$	24,175		
Office Expenses	\$	1,486	\$	17,410		
Software and Hardware Leases	\$	-	\$	16,863		
Insurance	\$	-	\$	8,029		
Vehicle Related Expenses Dues and Subscriptions	\$	933	\$	7,289		
Total Expenses	\$	12,621,342	\$	65,896,553		
Change in Net Position	\$	537,141	\$	(607,416)		

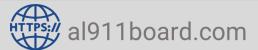




For Internal Management Purposes Only. These financial statements have not been compiled, reviewed, or audited. No assurance

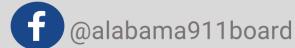





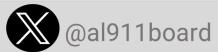


\$2.23 911 Surcharge Revenues









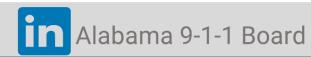


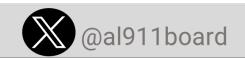




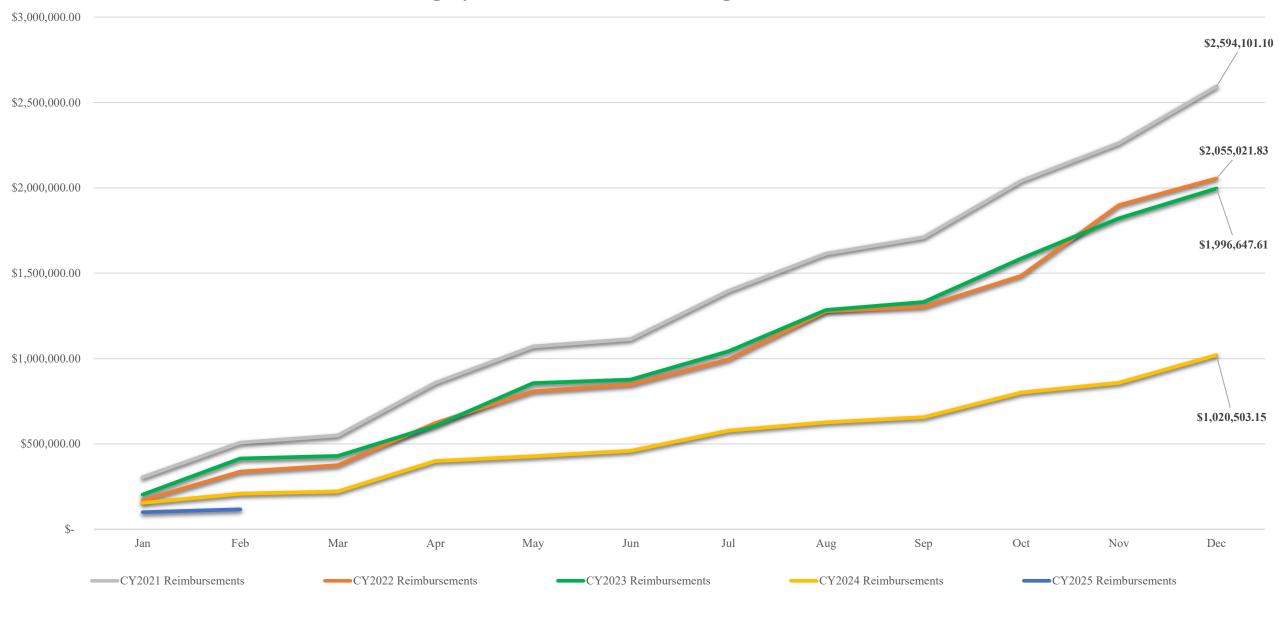
Prior Grant Cycles Updates

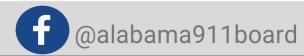
- **❖** Grant Cycle 5 All projects have been completed.
- **❖** Grant Cycle 6 − All projects have been completed.
- ❖ Grant Cycle 7 14 of 15 projects have been completed; one project with an outstanding change request that is under review pending CPE migration.
- ❖ Grant Cycle 8 (+6) 30 of 33 projects have been completed since November's board meeting.
- ❖ Grant Cycle 9 (+8) 13 of 34 projects have been completed; awaiting additional information about local financial sustainability, per the grant project agreement for 2 other projects categorized as Financial Hardship or PST Wage Increase/Staffing. (Note: 34 of 35 accepted as awarded; one declined.)
- ❖ <u>Grant Cycle 10</u> Indefinitely suspended as of September 2024; requires legislative change to be able to continue grant program.

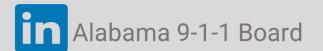


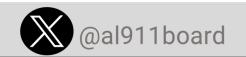


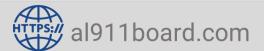
Legacy Cost Reimbursement: Program Year Costs



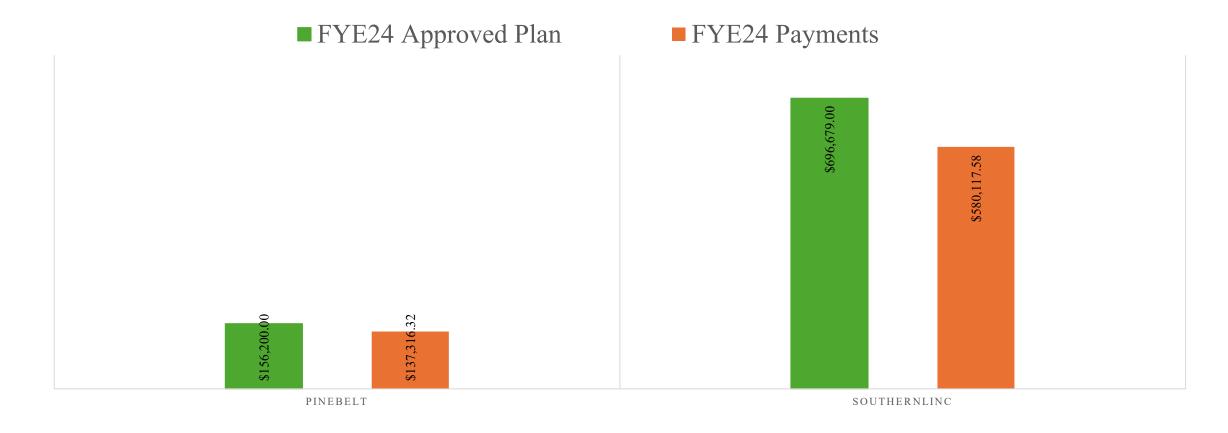






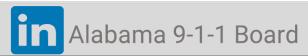


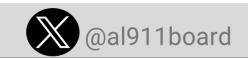
COST RECOVERY - BY CARRIER

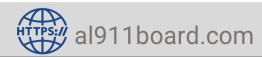


Carrier	FYE24 Approved Plan		FYE24 Payments		Remaining in FYE24 Plan	
Pine Belt	\$	156,200.00	\$	137,316.32	\$	18,883.68
Southern Linc	\$	696,679.00	\$	580,117.58	\$	116,561.42
	\$	852,879.00	\$	717,433.90	\$	135,445.10









Excess Cost Recovery Declaration Consideration

Statement of Assets, Liabilities and Net Position - Modified Cash Basis As of February 28, 2025

ASSETS

Current Assets				
Revenue - ServisFirst	\$	13,300,659		
Operating - ServisFirst		1,290,814		
Reserves - ServisFirst		17,568,956		
Examiners - ServisFirst		113,542		
Grants & Training - ServisFirst		76,639		
Federal Grants - ServisFirst		250		
Employee Flex - ServisFirst		17,608		
Accounts Receivable		25,000		
Total Current Assets		32,393,468		
Net Property and Equipment		209,465		
Total Assets		32,602,933		
LIABILITIES AND NET POSITION				
Current Liabilities				
Accounts Payable		1,545,569		
Payroll Tax Liabilities		7,916		
Credit Card Liabilities		5,975		
Total Current Liabilities		1,559,460		
Net Position				
Restricted - net investment in property and equipment		209,465		
Unrestricted		30,834,008		
Total Net Position		31,043,473		
Total Liabilities & Net Position		32,602,933		

For Internal Management Purposes Only.

The financials have not been compiled, reviewed, or audited.

No assurance is provided on the financial statements.

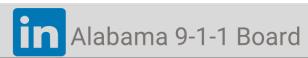
Substantially all disclosures have been omitted. However, see Note 1.

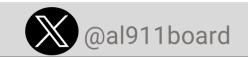
Education & Outreach

TAB 4





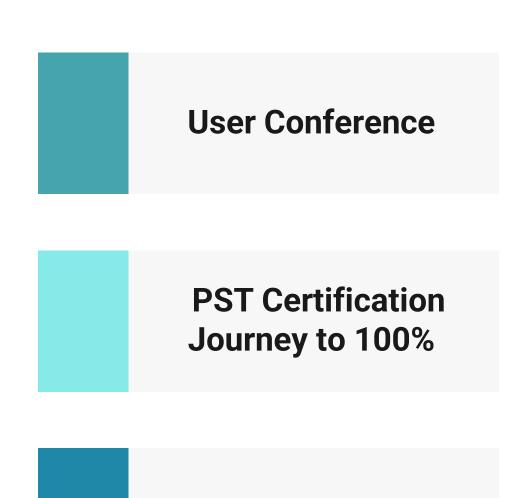




Education & Outreach

BOARD MEETING REPORT

March 19, 2025



Training

ALABAMA 9-1-1 BOARD USER CONFERENCE

Together for Tomorrow: Advancing 911 Excellence

1,476



Certificates Issued totaling 1,775.5 hours of education earned

285



Total People
Attendees, Sponsors,
& Speakers

62




Primary or Secondary
PSAPs or ECDs

Agencies Represented












May 4-7, 2026

PST Certification Mandate Journey to 100%





9

Mandatory Meetings in person and virtual

MyAlabama911

Training

& Guidance

Clear and Concise Rules
New rules and processes
thoroughly explained to
each PSAP and ECD
leadership

162

Leadership members attended

Education and Outreach

Training



X

Hours

of in-person

Board provided training

- Marion
- Huntsville
- Decatur
- Birmingham
- Montgomery
- Gadsden
- Fultondale
- Northport

8



Locations across the state



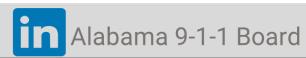
116

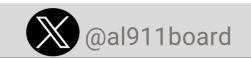
Technology

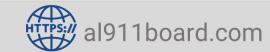
TAB 5











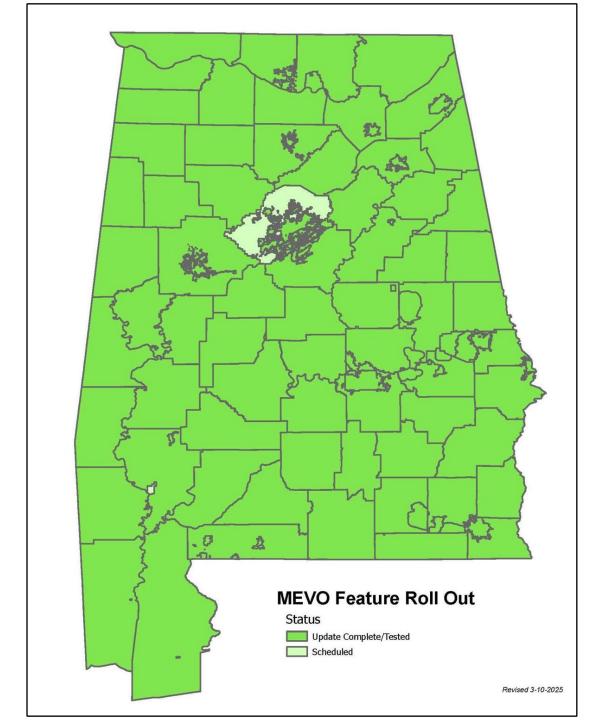
Technology * ANGEN * GIS





Alabama Next Generation Emergency Network

ANGEN 2.0 Report for January 1 - February 28, 2025 March 19, 2025

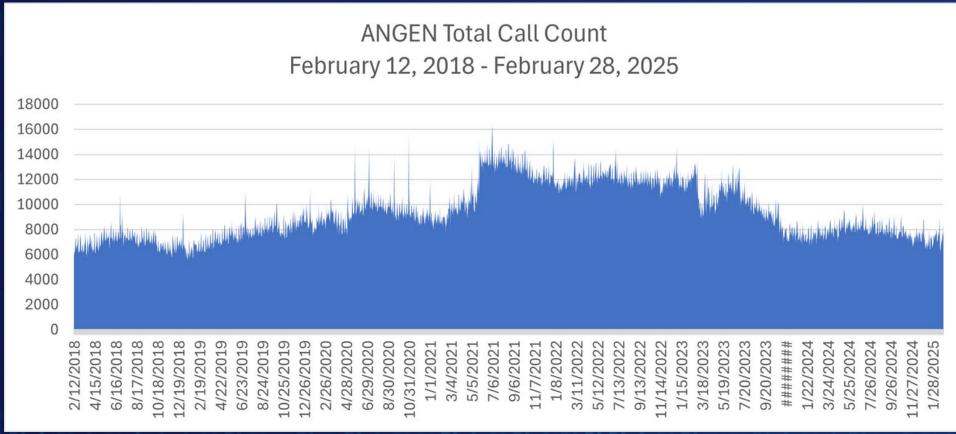




The new features include a barge, monitor and position transfer feature allowing MEVO the same functionality as PSAPs call handling equipment. Also added to the MEVO phone is a visual map display for 911 calls as well as a One Time Password for Texty authentication.

These site visits are invaluable as they serve as an opportunity to test call flow and educate dispatchers on the floor of various resources and upcoming events.





ANGEN has now processed over 24.2 million calls!

Total Call Volume for February 12, 2018 – February 28, 2025: **24,210,132**

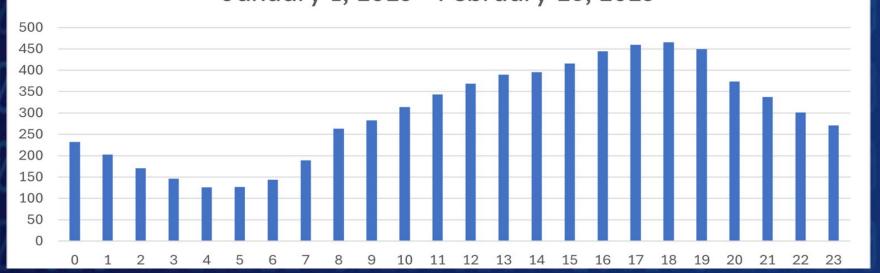






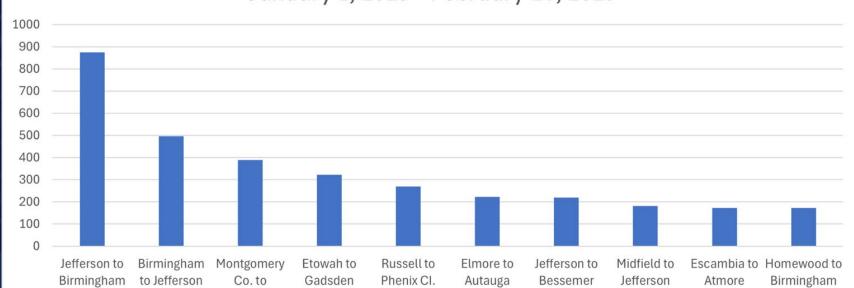
The largest call volume occurred on February 16th, with 8,994 calls processed. The second highest call volume was on January 1st, with 8,712 calls processed.





The busiest hour of the reporting period was 6:00 PM, while 4:00 AM was the slowest.

Top 10 Primary to Primary Transfers January 1, 2025 - February 28, 2025





The number of primary-to-primary PSAP transfers decreased 24% from the last reporting period to 12,165.



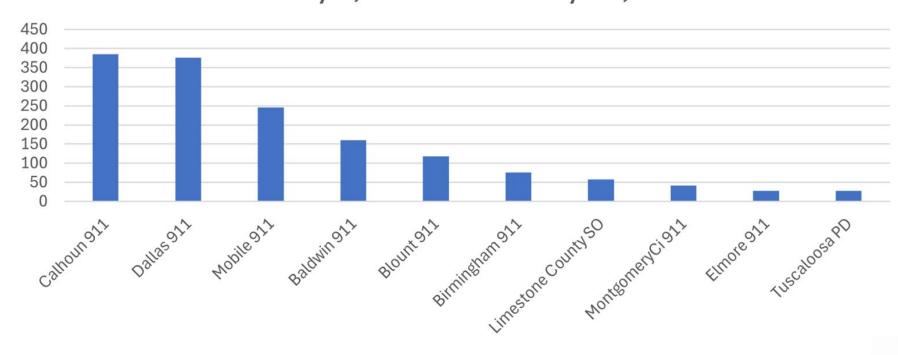
Montgomery CI.

*Alabama State Troopers, Lee Emergency
Transport System, and Cullman Emergency
Medical Services are all on-network transfers.

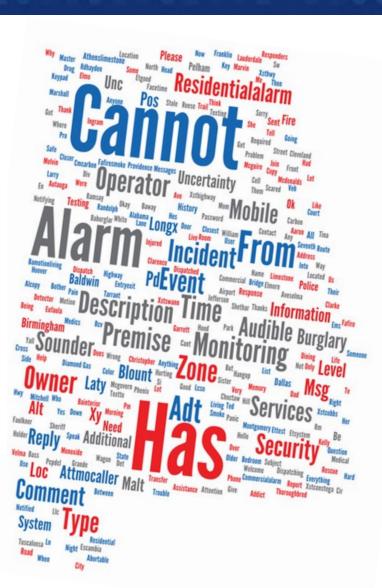
Texts to 911



Top 10 Inbound Text for 911 January 1, 2025 - February 28, 2025



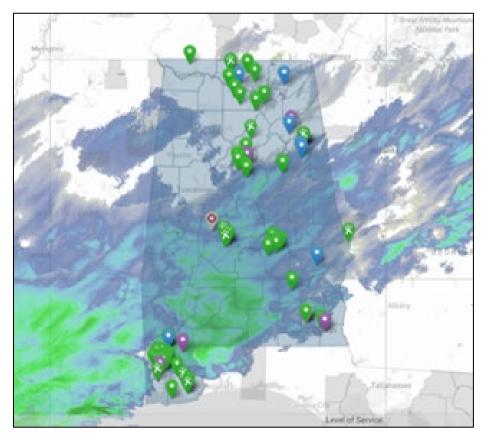
1,780 inbound text messages



Weather Impacts



The January snowstorm affected numerous PSAPs, but only one had to reroute to MEVO. This was because the circuit provider could not reach the site due to the road conditions.





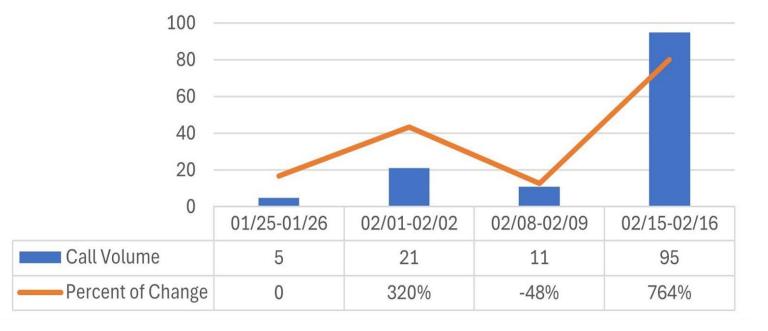
Weather Impacts





A tornado touched down in Colbert County on February 15th, resulting in Colbert 911 operating on generator power for 3 days. The chart compares call volumes for the same 5-hour period (22:00 - 3:00) over the past month.

Colbert County Call Comparison Tornado Damage - February 15, 2025



Board Report Page 11

Weather Impacts



Severe weather outbreak on Saturday, March 15th produced at least 7 tornadoes throughout Alabama, claiming the lives of at least 3.

While no PSAPs needed to abandon, three utilized MEVO as a back up.

52 of 67 counties suffered damage.









Contact Information for RPSS:

support@indigital.net

877-469-2010

Questions?



877.469.2010 support@indigital.net info@indigital.net

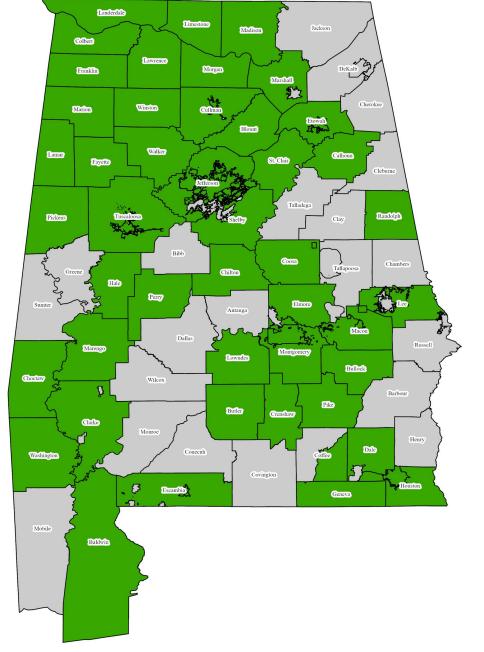
1616 Directors Row, Fort Wayne, IN 46808



Melissa Carpenter mcarpenter@indigital.net 334.531.9152

Technology * ANGEN * GIS





PSAPs Anderson Has Visited

- > 67 PSAPs have been visited in person
- > Representing 63% of all PSAPs in the State
- ➤ 47 County PSAPs
- ➤ 20 Municipal PSAPs

Visited This Period

New Visit

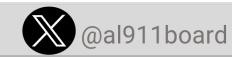
None

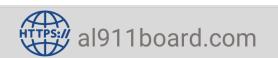
Re-Visit

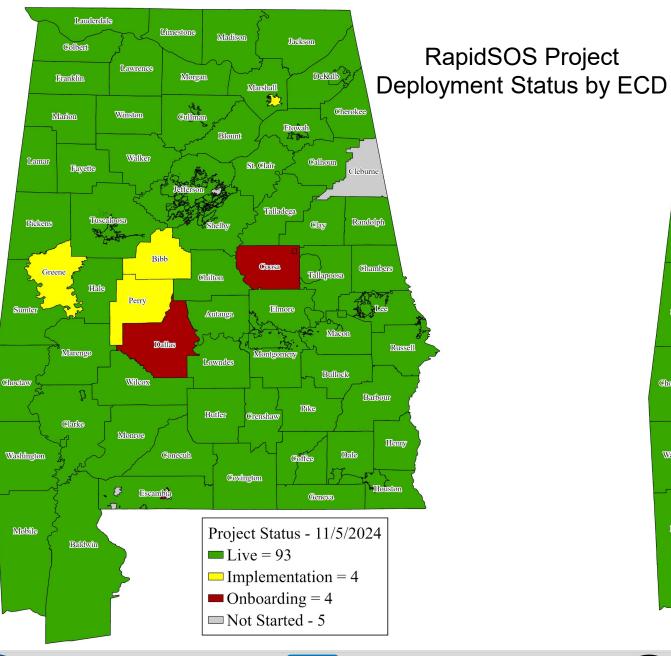
Colbert County Marshall County Pike County

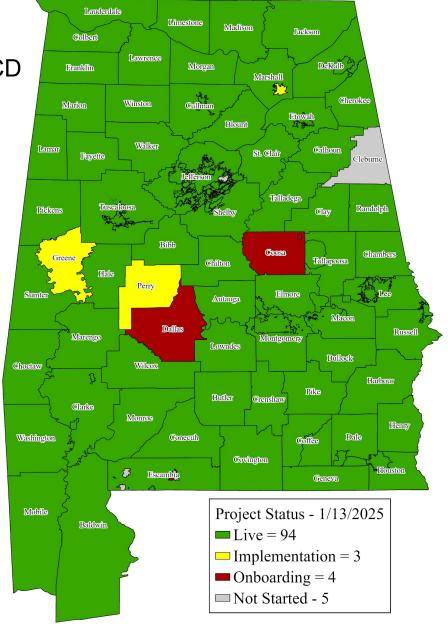







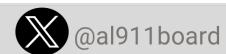


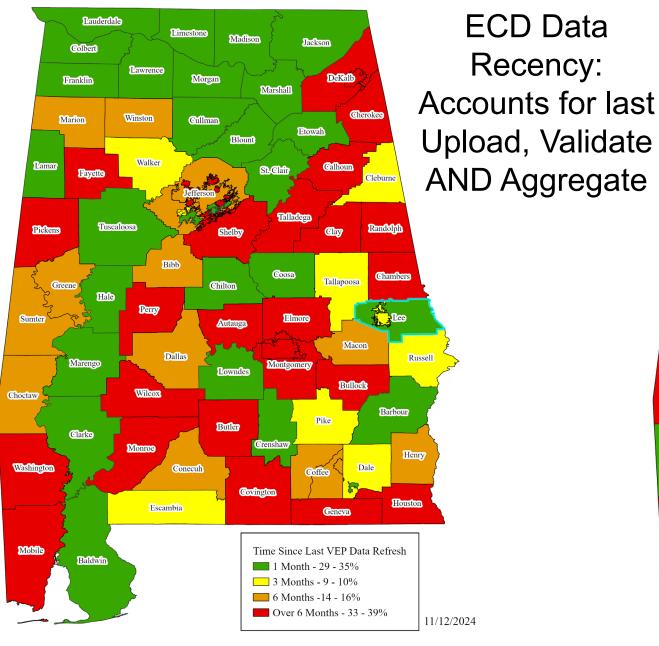


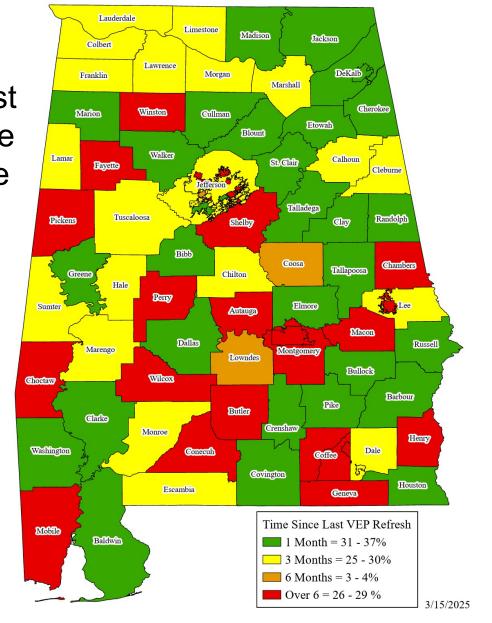






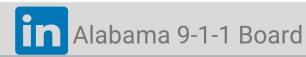


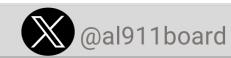


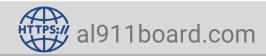


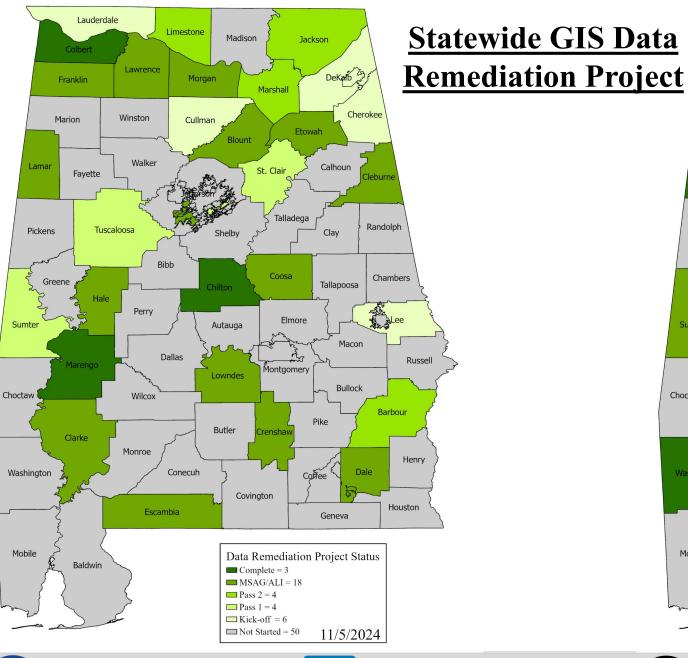


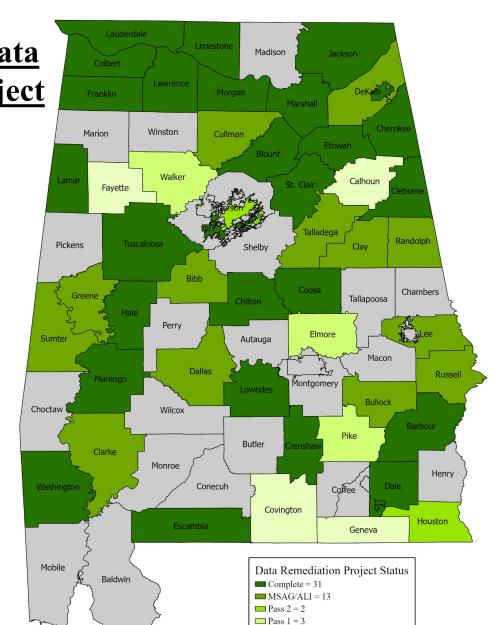




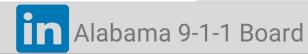


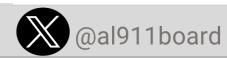


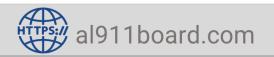






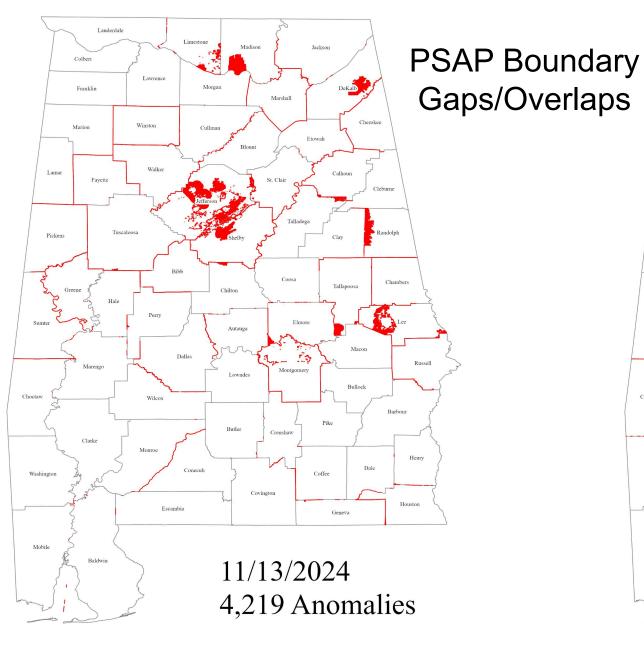


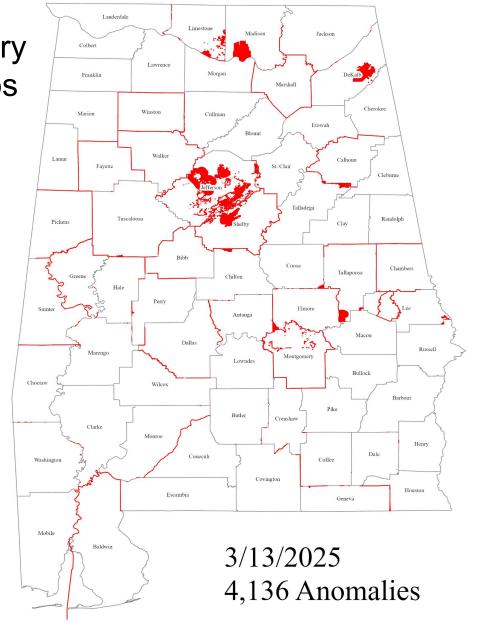




3/6/2025

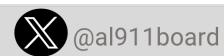
☐ Kick-off = 4 ☐ Not Started = 32

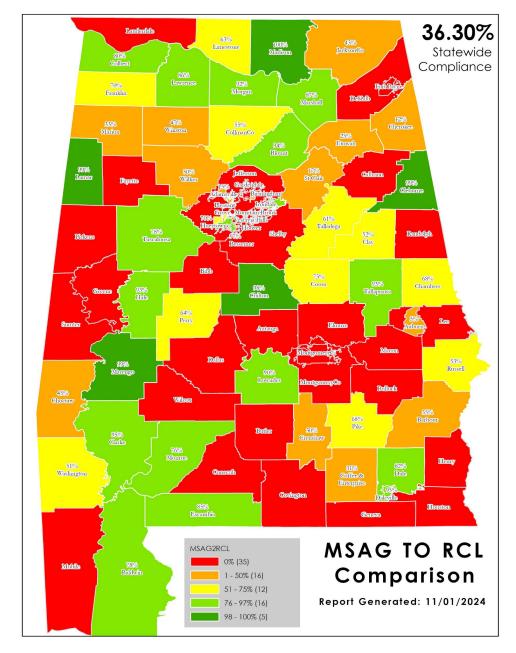


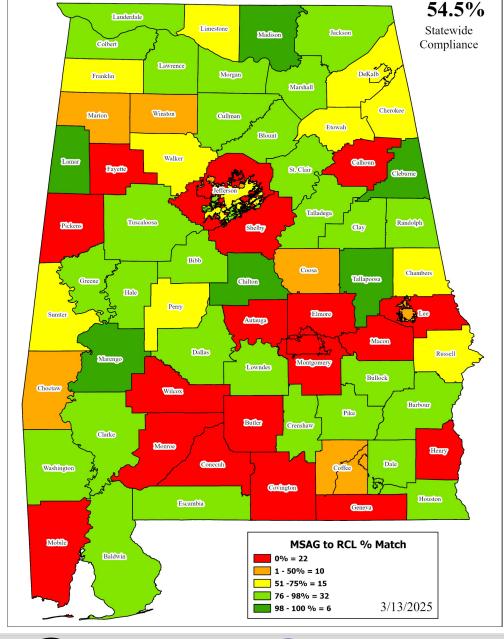


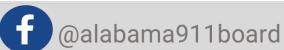


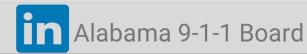




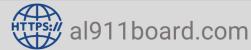


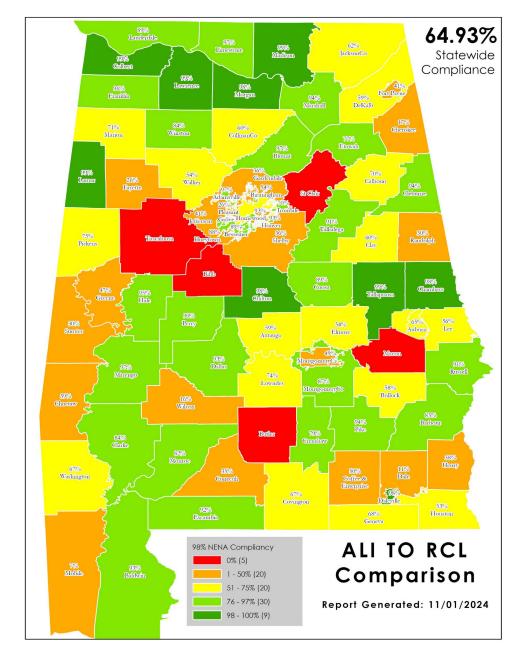


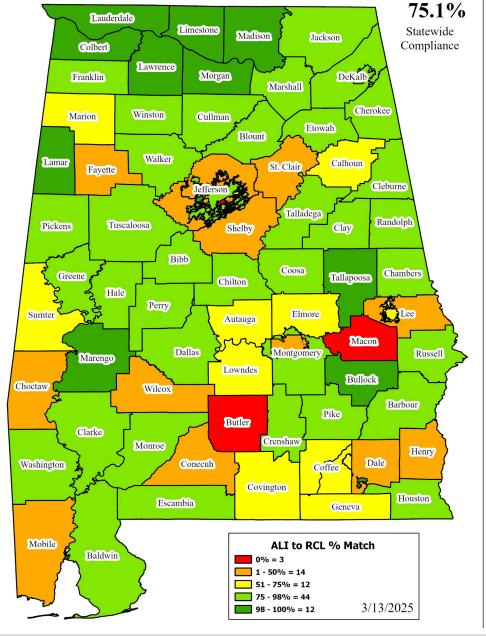


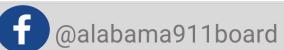


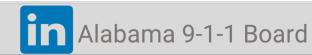


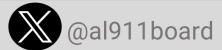


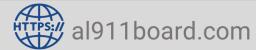


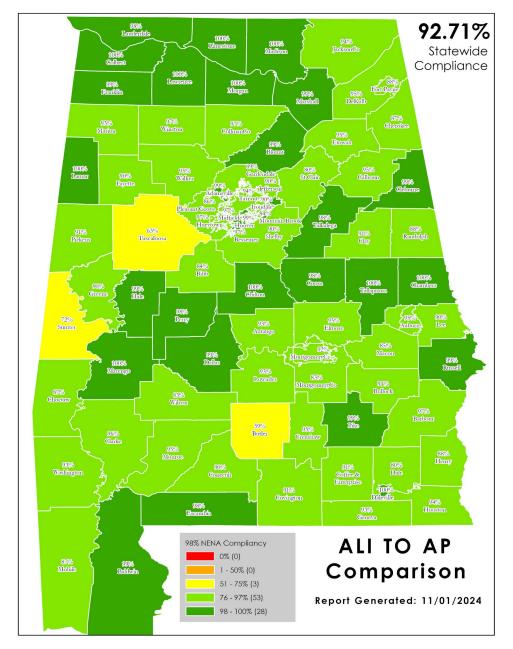


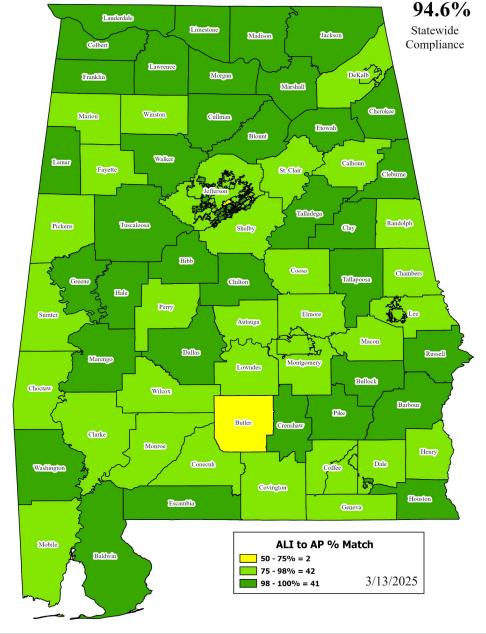







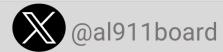


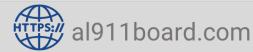










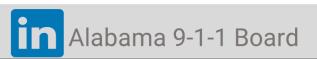


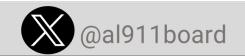
Governance

TAB 6









Governance

- **❖** Administrative Rule Amendments, Effective 01/11/2025
- ***** HB 25 Prefiled by Representative Oliver
- * HB263 Sponsored by Representatives Oliver & Wood

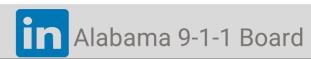


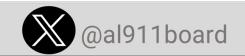
Old Business

TAB 7









Old Business

- **❖** Ethics Commission Requirement −2024 Statement of Economic Interests due by April 30, 2025
 - Online SEI Form
 - Who Must File

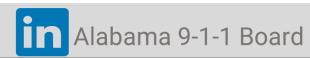


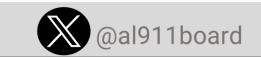
New Business

TAB 8









New Business

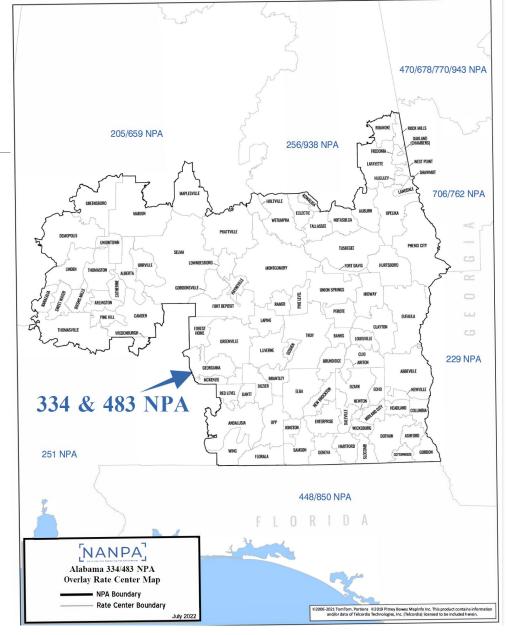
- **❖ NANPA PL-626**
- **❖** Mileage Rate effective January 1, 2025
- **❖** Communication from local ECD
- **Quote from Examiners for ECD audits for 10/1/2022 9/30/2024**



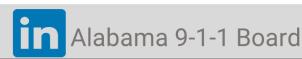
NANPA PL-626

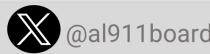
General Description

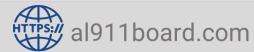
On March 5, 2024, the Alabama Public Service Commission (Commission), in Docket No. 33429, approved an all-services distributed overlay over the 334 NPA. Cities in the 334 NPA include but are not limited to Montgomery, Dothan, Auburn, Prattville, Phenix City, Enterprise, Opelika, Selma and many other smaller communities. The new 483 NPA will serve the same geographic area currently served by the existing 334 NPA. Additionally, central office (CO) codes in the 334 NPA will be available for assignment only when all assignable prefixes in the 334 NPA have been assigned. The 334-334 NXX will be released as an assignable CO code after the new 483 NPA in-service date.











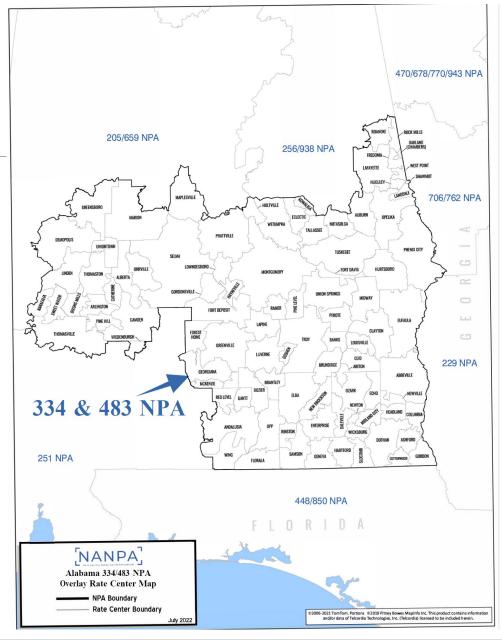
NANPA PL-626

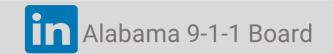
Implementation of Relief Plan

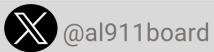
Implementation of the 334/483 NPA overlay is as follows:

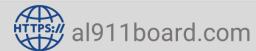
	Date
Network preparation and customer education begins	1/23/2025
Start of permissive 10-digit dialing	7/23/2025
End of permissive dialing and start of mandatory 10-digit dialing	1/23/2026
Earliest date CO codes in the new 483 NPA may be ordered through NANPA*	12/19/2025
Earliest new 483 NPA CO code activation date**	2/23/2026

^{*}CO codes in the 483 NPA are available only when all assignable CO codes in the 334 NPA are assigned.
**In-service date of the new 483 NPA overlay











Mileage Rates

- Effective January 1, 2025, the mileage rate is 70 cents per mile.
- Effective January 1, 2024, the mileage rate is 67 cents per mile.
- Effective January 1, 2023, the mileage rate is 65.5 cents per mile.
- Effective July 1, 2022, the mileage rate is 62.5 cents per mile.
- Effective January 1, 2022, the mileage rate is 58.5 cents per mile.
- Effective January 1, 2021, the mileage rate is 56 cents per mile.
- Effective January 1 2020 the mileges rate in E7 E cente nor mile

Mileage Rate
Change
(Effective
January 1, 2025)

New Business

- ***** NAPA PL-626
- **❖** Mileage Rate effective January 1, 2025
- **❖** Communication from local ECD
- **Quote from Examiners for ECD audits for 10/1/2022 9/30/2024**

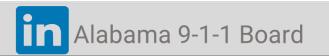


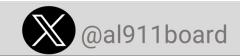
Public Comments

OPEN FORUM









Next Board Meeting


MAY 21, 2025

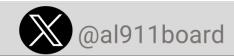
10:00AM

MONTGOMERY, AL









Adjournment





